

GLOBAL JOURNAL OF MANAGEMENT AND BUSINESS RESEARCH

Volume 12 Issue 10 Version 1.0 June 2012

Type: Double Blind Peer Reviewed International Research Journal

Publisher: Global Journals Inc. (USA)

Online ISSN: 2249-4588 & Print ISSN: 0975-5853

Role of Packaging on Consumer Buying Behavior-Patan District

By Mr. Mitul M. Deliya & Dr. Bhaveshkumar Parmar

North Gujarat S.P. University

Abstract - The aim of this article is to get the A study to point towards role of packaging on consumer buying behavior. The basic purpose of this it is to find out how such factors are behind the success of packaging. The purpose of this research is to know the relationship between independent variable and dependent variables. The research is based in Patan District of Gujarat (India). The packaging is the most important factor. The consumer buying behavior is dependent on the packaging and on its features. Packaging elements like Packaging color. Background Image, Packaging Material, Font Style, Design of wrapper, Printed Information and Innovation is taken as predictors. Due to increasing self-service and changing consumers' lifestyle the interest in package as a tool of sales promotion and stimulator of impulsive buying behavior is growing increasingly. So package performs an important role in marketing communications, especially in the point of sale and could be treated as one of the most important factors influencing consumer's purchase decision.

Keywords: Consumer Behavior, Packaging.

GJMBR-A Classification: FOR Code: 150501 JEL Code: D91, P46, M30



Strictly as per the compliance and regulations of:



© 2017. Mr. Mitul M. Deliya & Dr. Bhaveshkumar Parmar. This is a research/review paper, distributed under the terms of the Creative Commons Attribution-Noncommercial 3.0 Unported License http://creativecommons.org/licenses/by-nc/3.0/), permitting all non-commercial use, distribution, and reproduction in any medium, provided the original work is properly cited.

Role of Packaging on Consumer Buying Behavior – Patan District

Mr. Mitul M. Deliya α & Dr. Bhaveshkumar Parmar σ

Abstract - The aim of this article is to get the A study to point towards role of packaging on consumer buying behavior. The basic purpose of this it is to find out how such factors are behind the success of packaging. The purpose of this research is to know the relationship between independent variable and dependent variables. The research is based in Patan District of Gujarat (India). The packaging is the most important factor. The consumer buying behavior is dependent on the packaging and on its features. Packaging elements like Packaging color. Background Image, Packaging Material, Font Style, Design of wrapper, Printed Information and Innovation is taken as predictors. Due to increasing self-service and changing consumers' lifestyle the interest in package as a tool of sales promotion and stimulator of impulsive buying behavior is growing increasingly. So package performs an important role in marketing communications, especially in the point of sale and could be treated as one of the most important factors influencing consumer's purchase decision.

Keywords: Consumer Behavior, Packaging.

I. Introduction

n nowadays competitive environment the role of package has changed due to increasing self-service and changing consumers' lifestyle. Firms' interest in package as a tool of sales promotion is growing increasingly. Package becomes an ultimate selling proposition stimulating impulsive buying behavior, increasing market share and reducing promotional costs.

According to Rundh (2005) package attracts consumer's attention to particular brand, enhances its image, and influences consumer's perceptions about product. Also package imparts unique value to products (Underwood, Klein & Burke, 2001; Silayoi & Speece, 2004), works as a tool for differentiation, i.e. helps consumers to choose the product from wide range of similar products, stimulates customers buving behavior (Wells, Farley & Armstrong, 2007). Thus package important performs an role communications and could be treated as one of the most important factors influencing consumer's purchase decision. In this context, seeking to maximize the effectiveness of package in a buying place, the

Author α : Assistant Professor, S. K. College of Business Management, Hem. North Gujarat S.P.University, Patan – 384265.

e-mail: deliya mitul@yahoo.in

Author o: (Ph.D., M.Phil, MBA, BBA, UGC-NET), Assistant Professor, Sankalchand Patel University, Gujarat. India.

researches of package, its elements and their impact on consumer's buying behavior became a relevant issue.

Literature analysis on question investigation has shown that there is no agreement on classification of package elements as well as on research methods of package impact on consumer's purchase decision. Some of researchers try to investigate all possible elements of package and their impact on consumer's purchase decision (Silayoi & Speece, 2004; Silayoi & Speece, 2007; Butkeviciene, Stravinskiene & Rutelione, 2008), while others concentrates on separate elements of package and their impact on consumer buying behavior (e.g., Vila & Ampuero, 2007; Madden, Hewett & Roth, 2000; Underwood et al., 2001; Bloch, 1995). Moreover some researchers investigate impact of package and its elements on consumer's overall purchase decision (e.g., Underwood et al., 2001), while others - on every stage of consumer's decision making process (e.g., Butkeviciene et al., 2008). Furthermore the abundance of scientific literature on this issue do not provide unanimous answer concerning impact of package elements on consumer's buying behavior: diversity of the results in this area depends not only on research models constructed and methods employed, but on the context of the research too. All above mentioned confirms the necessity to investigate this issue in more detail. In the light of these problematic aspects, research problem could be formulated as following question: what elements of a package have an ultimate effect on consumer purchase decision?

The aim of this paper – basing on theoretical analysis of package elements and their impact on consumer's purchase decision empirically reveal the elements having the ultimate effect on consumer choice in a case of different products.

II. KEY TERMS DEFINED

a) Consumer Buying Behavior

Process by which individuals search for, select, purchase, use, and dispose of goods and services, in satisfaction of their needs and wants.

b) Packaging

Packaging can be defined quite simply as an extrinsic element of the product. Packaging is the container for a product.

LITERATURE REVIEW III.

Rita Kuvykaite (2009) has descriptive research. According to Rita package attracts consumer's attention to particular brand, enhances its image, and influences consumer's perceptions about product. Also package imparts unique value to products (Underwood, Klein & Burke, 2001; Silayoi & Speece, 2004), works as a tool for differentiation, i.e. helps consumers to choose the product from wide range of similar products, stimulates customers buying behavior (Wells, Farley & Armstrong, 2007). Thus package performs an important role in marketing communications and could be treated as one of the most important factors influencing consumer's purchase of package, its elements and their impact on consumer's buying behavior became a relevant issue. He basing on theoretical analysis of package elements and their impact on consumer's purchase decision empirically reveal the elements having the ultimate effect on consumer choice. Research methods that Rita used is systematic and comparative analysis of scientific literature; empirical research There are six variables that must be taken into Consideration by producer and designers when creating efficient package: form, size, color, graphics, Material and flavor. Similarly, Kotler (2003) distinguishes six elements that according to him must be evaluated when employing packaging decisions: size, form, material, color, text and brand. The research result of Rita shows the impact of package elements on consumers purchase decisions can be stronger. He conclude that Package could be treated as one of most valuable tool in today's marketing communications, necessitating more detail analysis of its elements and an impact of those elements on consumers buying behavior. The impact of package and its elements on consumer's purchase decision can be revealed by analyzing an importance of its separate elements for consumer's choice.

Bed Nath Sharma Dec. 2008 studied New Consumer Products Branding, Packaging and Labeling in Nepal. This paper focuses on existing practice of branding, packaging and labeling of new products in consumer product manufacturing units. The study method was Descriptive presentation of facts collected through questionnaire survey concerned with different section of consumer new products (soap, biscuit, noodles, cigarettes and The study further investigates the new consumer product packaging and labeling status in manufacturing units. They are aware about the value of packaging and labeling. Majority of the consumer products 84.37% (27 out of 32 responses) are using product label as a simple tag attached to the product or an elaborately designed graphic that is part of the package.

Alice Louw (2006) has studied The Power of Packaging the people belonged to Age 20-30 years old University graduates were taken for research.20 respondents were asked to rank 5 water bottles in terms of their overall appeal. Following this, they were given a questionnaire and asked to rate each of the bottles on 20 statements related their packaging. For the remaining 20 respondents, the order of the process was switched: they rated the bottles first and then ranked them. The statements ranged from functional attributes (e.g. easy to drink from, right size) to more emotive, non-functional attributes (e.g. I like the colors, high quality). For both groups there was a clear winner and a clear loser in terms of the rankings. However, although the top brand chosen was consistent in both groups, the worst brand differed. The group that ranked the bottles first showed more variance in terms of their responses (Variance 1.33) than the second group who rated the attributes first (variance 0.89). This Packaging plays an important role in the marketing context. His research results that right packaging can help a brand carve a unique position in the marketplace and in the minds on consumers.

John Th Gersen (2000) worked on The Ethical Consumer. Moral Norms and Packaging Choice published in Journal of Consumer Policy Kluwer Academic Publishers. Printed in the Netherlands. The paper presents a study of a case with these two characteristics: Danish consumers' choice presents a study of a case with these two characteristics: Danish consumers' choice of environment-friendly packaging. With regard to this case, the evidence supports the claim. A majority of Danish consumers have developed personal norms about choosing environment-friendly packaging and the personal norm is a significant predictor of their (self-reported) propensity to choose environment-friendly packaging in the supermarket.

Renaud LUNARDO 2007 has a great research on the influence of label on wine consumption. its effects on young consumers' perception of authenticity and purchasing behavior The main objective of the paper is to identify the effects of authenticity on purchase behavior. They used a repertory grid (RG) approach as a methodological framework in order to know which pattern of features is better at inducing purchase. All the relationships between authenticity provided by the label of bottles and consumer behavior attributes (performance risk, perceived price and purchase intentions) have all been tested by using linear regressions. This study was intended to provide a more complete understanding of the influence of the authenticity perceive from the label of bottled wine. As an attempt to extend the research on the influence label of bottled wine can have on consumers' decisions of buying, the current it is clear from these findings is the major role played by labels.

L Renaud 2007 worked on The Influence of Eco-Labeling on Consumer Behavior. The main objective of this study was to assess the relative importance of the labeling in Packaging compared to other product

attributes (like brand, price, etc.) for consumers' buying decisions. The methodological approach that they chose was discrete choice analysis, which is particularly powerful for this kind of analysis. Further this study attempts to analyze if the importance of the labeling and packaging differs between product groups. They surveyed a total of 302 customers; Two thirds of the interviews were conducted in the German-speaking. The Variables chose within this study are , present mood, time, buying purpose With regard to sustainability marketing, Time. The most important result of analysis is the significant willingness to pay for Packaging energy efficient products.

Adelina Broadbridge & Henry Morgan (2007), consumer buying behavior and perception toward retail and brand baby products. A two-stage research methodology consisting of both qualitative and quantitative research techniques was adopted. The population was defined as 'parents of children under the age of five who use baby care products'.

Both the qualitative and quantitative research showed that respondents adopted similar risk reduction strategies in their purchase of baby care products. This research investigated consumer perceptions and buying behavior of baby care products. The results of the primary research indicated that consumers need to feel confident with the product in terms of reliability and performance and packaging.

Bytyqi Hysen*, Vegara Mensur (2008) have research on analysis of consumer buying behavior in regard to dairy products in kosovo. This survey was carried out by the Department of Livestock and Veterinary Sciences, Agriculture Faculty of Prishtina, Kasovo during 2007. Interviews of 304 respondents were conducted in super-markets (677) and minimarkets (397) and later 23 interviews were completed in green market mainly for Sharri cheese and curd. To study the reasons for choosing milk products upon supply, a coding approach from 1-5 was used (1 = very important; 2 = highly important; 3 = average; 4 = less important; 5 = not important). Perception of consumers about dairy products was assessed using different variables i.e. habits, trust, price, quality, package, age of consumer, origin of product, type of shop, brand and gender of consumer. It was conclusion after analysis that the packaging has great effect on the purchase of dairy products.

Rita Kuvykaite1, Aistė Dovaliene2, Laura Navickiene3 (2009) worked on impact of package elements on consumer purchase decision economics & management. Material are the most important visual elements for purchasing both milk (size and material 3.80) and washing-powder (resp.: 3.87 and 3.41); whereas, in this case form, color and graphic could be treated as unimportant elements of package. When analyzing importance of verbal elements, it could be stated that product information (4.24 for milk and 4.06)

for washing-powder) and country-of-origin (resp.: 4.22 and 3.88) are the most important elements. Furthermore its worth to add, that producer and brand couldn't be underestimated too, because the importance of both of these elements is treated by customers above the average. Comparing the impact of visual and verbal elements of package on consumer's purchase decision it could be stated that verbal elements are more important than visual ones, when purchasing both milk and washing-powder. According to the research model developed the impact of package's elements on consumer's purchase decision depending on time pressure, consumer's involvement level and individual characteristics were analyzed.

H Ahasanul ,(K Ali 2009) measured the Factors Influencing Buying Behavior of Piracy Impact to Malaysian. A structured questionnaire was used to collect data whereby it was served as primary data to answer the research questions and objectives planning to find out the factors that plays a vital role about consumers perception towards pirated products. It can be identified that the dependent variable is consumer perception on piracy. Where else the independent variables would be divided to social influence, personality/believe, culture, and the economy. These are the factors that could influence consumers' perception on piracy thereby supporting out dependent variable. Social influence would include susceptibility, which means an individual might purchase a pirated product merely because his/ her friend or family members bought the product and introduced it to them.

Ulrich R. Orth (2009) worked on Packaging Design as resource for the construction of Brand Identity. A thorough review of the literature on packaging design reveals that there are no meaningful guidelines for developing holistic packaging design, Shapes, Finishes, Sizes, Images, Typography, Colors, Impressions, Purchase Intention, and Brand. This research was conducted by collecting information and data in four stages. First, a review of the branding literature determined a list of strategically relevant brand impressions for wine. Second, appropriate wine packaging design elements were identified and a sample of real and representative designs was selected. Third, professionals in the design and advertising industry rated wine packaging designs on the previously identified design elements. This research aimed at generating guidelines for managing strategic brand impressions, namely brand identity created by the wine packaging design

Kriti Bardhan Gupta (2009) has study on Consumer Behavior for Food Products in India. primary data was collected from 326 respondents in Uttar Pradesh and National Capital Region The relative importance of various food purchasing criteria was estimated for four different food categories, food and vegetables; milk and milk products; food grains and

pulses; and processed foods on 1-5 scale, The present study explored the consumer behavior for food products in India from different perspectives. People accepted the fact that their food habits get affected with the shifting to a new region but many basic buying and consumption behavior do not change. Some of the changes in buying and consumption behavior of relocated people, which were observed after their settlement to a new region, were not significantly different from the level of changes in behavior of non-moving people. However, compared to the last 10 years, people have started preferring more healthy foods and are willing to try out new dishes. They tend to learn cooking and eating new food items after relocation without discontinuing their traditional food items. There is also influence of children on the type of food items that they eat.

This paper has shown that impulse buying is indeed a relevant factor in CE retailing, thus justifying the use of sales packaging. However, optimization is still important. From an economical and environmental perspective it is very costly to apply sales packaging (with additional material use and transport volume) to products that do not need them, or to apply them in an ineffective way. Economical costs and environmental impact can be expressed in a single score, indicating the packs performance. To allow proper management of the pack design the sales performance should be expressed in as simple a way as possible, preferably also a single score. As calculating the sales performance is impossible a test will need to be used. The pressure from time-to-market in the CE industry, demands that the test be relatively simple.

S Nuntasaree and Dr. E Barry (2008) published a paper with subject of a model of male and consumer behavior in buying skin care products in Thailand.. The conceptual model of male consumer behavior in buying skin care products beliefs in product attributes Quality, Price, Brand, Packaging, Advertising, Promotion, Salesperson, Distribution. This study used a quantitative research method. A convenience sample with a shopping mall-intercept technique was employed for the sampling method. The closed-ended questionnaire developed from standard questions of relevant literature was chosen as a research instrument. The Statistical Package for the Social Sciences program (SPSS) version 15.0 was used in this study with a 0.05 level of significance for all of the statistical assessments. The data set was screened and examined for incorrect data entry, missing values, normality and outliers.

Several studies have investigated issues such as packages as a means of attracting the attention of consumers (Underwood et al., 2001; Garber et al., 2000; Goldberg et al, 1999; Schoormans & Robben, 1997). Other studies researched packages as a means of communication as well as a means of communicating brand and product meaning (Underwood & Klein, 2002; Garber et al., 2000, Schoormans & Robben, 1997;

Gordonet al., 1994; Homer & Gauntt, 1992; Rigaux-Bricmont, 1981; McDaniel & Baker, 1977).

Packages are found to attract attention (Underwood et al., 2001; Garber et al., 2000; Goldberg et al., 1999; Schoormans & Robben, 1997). In fact, Goldberg et al. (1999) found that by dismissing such non-verbal signs as colors, the attention to verbal signs can be increased. Pictures on packages are emphasized to attract attention, particularly when consumers are not very familiar with the brands (Underwood et al., 2001).

Furthermore, packages are claimed to attract attention when their appearances are not typical within a product class (Garber et al., 2000; Schoormans & Robben 1997). In other words, past research has discovered that deviating packages attract attention. Other studies show that deviating package colors and attract attention (Garber etal., shapes Schoormans & Robben 1997). Underwood et al. (2001), on the other hand, found that pictures on packages attract attention particularly in cases when consumers are less familiar with a brand. Studies that have focused on other single signs than pictures on packages have found that such single package signs as colors (Gordon et al., 1994), brand names (Rigaux-Bricmont, 1981), and materials (McDaniel & Baker, 1977) convey brand meaning.

Pires Gon calves, Ricardo (2008) worked on Product Characteristics and Quality Perception, according to him When they choose among competing products consumers are faced with quality and product performance uncertainty, hence, they rely on cues as extrinsic attributes, for instance brand, price, package and warranty, as signals of perceived quality. Little research has been done on packages as extrinsic attributes used by consumers as signs of perceived quality, thus this study is a small contribution to that lack of scholarly research on packages. Colors and shapes are important elements of marketing strategies, and they are both essential features of packages, especially in product labels. Labels are one of the most important features of product packaging, and they are designed to communicate a message. The model proposed in this study builds on previous models of consumer quality perception and signals of quality from product cues. In this research, colors and shapes combinations in labels are considered as the extrinsic attributes used as signals of quality by consumers.

Liang Lu (2008) worked on a paper :Packaging as a strategic tool University of Halmstad school of Business and Engineering. Packaging is an important part of the product that not only serves a functional purpose, but also acts as a mean of communicative information of the products and brand character. Packaging must be functional; it must protect the products in good storage, in shipment and often in use. Besides, it has also the function that can give customers

the ease of access and use on the purpose of convenience. After looking at Kolter theory about packaging, we will turn to different theory relating to packaging design and its important elements in order to help us to solve the first research question.

Judy Rex, Stuart Wai and Antonio Lobo (2003), it is An Exploratory Study into the Impact of Color And Packaging as Stimuli in the Decision Making Process for Low Involvement Non-Durable Product consumers and the manager agreed that important factors when deciding which packet of potato crisps to purchase were the quality, the brand and the price of the product, with flavor also being an important factor for the consumers. The consumers used a constant sum scale (out of 100) to rate the six attributes of flavor. quality, brand, price, size and shape, and the color of the packaging. Overall, the consumers indicated that the flavor of the product was easily the most important stimulus when selecting potato crisps with an average rating of 38 points. This was about twice as important as the quality (21 points), which was more important than the brand (14 points) and the price (13 points). While brand and price were of about equal importance,

P.H.K.Prathiraja and A.Ariyawardana (2003) has a great study in the impact of lutritional labeling on Consumer Buying Behavior. This study shows that consumers use nutritional labeling when making a purchasing decision and that it is especially because of health consciousness. A majority of the respondents revealed that they are willing to pay something additional for the nutritional information provided on food items. Of those who are willing to pay something additional, a greater proportion was in the age category 36 to 50 years, have had tertiary education and the households had less than 4 members.

K Sony (2008) studied the consumer responses toward attribute framing in product packaging. The main purpose of this study is to investigate the impact of message framing, level of involvement, and numerical difference on consumer response. Fresh-milk product was chosen as the object for experiment. This study has the following suggestion for packaging design based on the findings. Fresh milk is commonly considered as health-related product. The study is advantageous in giving marketers a more thorough picture of how message framing affects consumer response in various numerical alternatives and level of involvement. It will also be helpful in developing successful packaging strategy. For future study, different types of products can be investigated further.

Asso. Professor Jane (2005), Consumer Response to Sponsorship Leveraged Packaging (SLP). Structural equation modeling (SEM) was used to analyses the data from the experiment. This program of research aims to test a model that examines the structural relationships between SLP and consumer attitudes and purchase intentions toward the sponsors'

products as well as the factors that impact this relationship. Research suggests sponsorship leverage packaging may act in a similarly way to celebrity endorsement on product packaging, implying that FMCG brands may benefit from marketing strategies that communicate the sponsorship relationship on packaging. It is critical that brand managers identify the affect SLP has on consumer behavior and evaluate the degree to which it can enhance communication of the sponsorship relationship in the marketplace. This paper outlines a framework of consumer response to SLP, proposing a three step process of exploratory and experimental methodologies. The outcomes from the research will contribute to a better understanding of sponsorship effects on consumer behavior and provide managers with the means to develop more effective branding strategies and promotions.

IV. THEORETICAL FRAMEWORK

Theoretical frame-work focuses on the relationship between the dependent and independent variables. The distinction between dependent and independent variables is as important in a comparative study as in a regression analysis. Dependent variable in case of a comparative study is the one which we aim to predict and independent variables here are the ones who are used to predict the dependent variable.

a) What is packaging?

The definitions of 'packaging' vary and range from being simple and functionally focused to more extensive, holistic interpretations. Packaging can be defined quite simply as an extrinsic element of the product (Olson and Jacoby (1972)) - an attribute that is related to the product but does not form part of the physical product itself. "Packaging is the container for a product – encompassing the physical appearance of the container and including the design, color, shape, labeling and materials used" (Arens, 1996).

b) Objectives of packaging

Packaging and package labeling have several objectives:

- Physical Protection Protection of the objects enclosed in the package from shock, vibration, compression, temperature, etc.
- Barrier Protection A barrier from oxygen, water vapor, dust, etc.
- Containment or Agglomeration Small objects are typically grouped together in one package for transport and handling efficiency. Alternatively, bulk Commodities (such as salt) can be divided into packages that are a more suitable Size for individual households.
- Information transmission Information on how to use, transport, recycle, or Dispose of the package or product is often contained on the package or label.

- Reducing theft Packaging that cannot be re-closed or gets physically damaged
- (Shows signs of opening) is helpful in the prevention of theft. Packages also Provide opportunities to include anti-theft devices.
- Convenience features which add convenience in distribution, handling, display, Sale, opening, reclosing, use, and re-use.
- Marketing The packaging and labels can be used by marketers to encourage Potential buyers to purchase the product. Packaging may be looked at as several different types. For example a transport

package or distribution package can be the shipping container used to ship, store, and handle the product or inner packages. Some identify a consumer package as one which is directed toward a consumer or household.

Packaging may be discussed in relation to the type of product being packaged: medical device packaging, bulk chemical packaging, over-the-counter drug packaging, retail food packaging, military material packaging, pharmaceutical packaging, etc.

Theatrical Frame work

Packaging color **Background Image Packaging Material Dependent Variable Consumer Buying Behavior** Font Style Design of wrapper **Printed Information** Innovation

Independent Variable

- 1. Packaging color
- 2. Background Image
- 3. Packaging Material
- 4. Font Style
- 5. Design of wrapper
- 6. Printed Information
- 7. Innovation

Dependent Variable

Consumer Buying Behavior

c) Packaging color

Color plays an important role in a potential customer's decision making process, certain colors set different moods and can help to draw attention. One good example of successful use of color psychology is in the Apple iPod advertisements; they use simple tri tone color schemes of black, white and a bright background color. The bright background color is to give the advertisement a fun feel and the contrasting white on black is to focus attention.

i. Meaning of the Color Blue

Blue is the most common favorite color and is liked by both genders. Blue is seen as a trustworthy, peaceful and calm color and is often related to the sky or water. Blue is usually cool and quiet but more electric shades can give a dynamic feel. Although blue has the benefits of gender indifference and being the most common favorite color, the overuse of blue can seem cold or uncaring. Blue is often used because it is the designer's favorite color but after considering the meaning of other colors, another color may be a better choice.

ii. Meaning of the Color Green

Green is related to life and nature; if you want to give your product a natural feel use green. Green is the second most popular color and the most popular shades of green are the blue-greens, which should be expected when blue and green are the two most popular colors. Yellow-greens should be avoided around food products as the color will act as an appetite-depressant. As well as the natural feel greens have, they can also signify money, health and power.

iii. Meaning of the Color Yellow

Yellow is a very useful color because it is the most easily noticed, it will grab the attention of a person so can be a good choice for things such as magazine advertisements which may usually be ignored due to ad blindness. Yellow signifies happiness, optimism and warmth but also caution. The main advantage of yellow is its attention grabbing feature so a combination of blue and yellow can be a successful color scheme which could create a cool and calm mood from the blue but still draw attention because of the yellow.

A sealed pack of diced pork from Tesco. It shows the cooking time, number of servings, 'display until' date, 'use by' date, weight in kg, price to weight ratio in both \mathfrak{L}/kg and \mathfrak{L}/lb , freezing and storage instructions. It says 'Less than 3% Fat' and 'No Carbs per serving' and includes a barcode. The Union Flag, British Farm Standard tractor logo, and British Meat Quality Standard logo are also present.

d) Background-image

The background image property specifies the background image for an element. When setting a background image, authors should also specify a background color property that will be used when the image is unavailable. Note also that when the image is available, it is rendered on top of the background color. Thus, in any transparent areas of the image, the background color will be visible.

e) Packaging Material

Any material used especially to protect something- packing, wadding. Consumer can change its decision regarding Packaging material. High quality Packaging attract consumer then low quality Packaging. The first packages used the natural materials available at the time: Baskets of reeds, wineskins (Bota bags), wooden boxes, pottery vases, ceramic amphorae, wooden barrels, woven bags, etc. Processed materials were used to form packages as they were developed: for example, early glass and bronze vessels. The study of old packages is an important aspect of archaeology. Iron and tin plated steel were used to make cans in the early 19th century.

Paperboard cartons and corrugated fiberboard boxes were first introduced in the late 19th century. Packaging advancements in the early 20th century included Bakelite closures on bottles, transparent cellophane over wraps and panels on cartons, increased processing efficiency and improved food safety. As additional materials such as aluminum and several types of plastic were developed, they were incorporated into packages to improve performance and functionality. So packaging material have strong have with buying behavior.

f) Font Style

The font style of Packaging grabs customer attraction. The up gradation of IT technology have support this feature. The successful companies have best practices of the font styles. They hire specialist in composing which create mind blowing and attractive font styles. The attractive package has innovative font style. So we can say that there is relation between font style and buying behavior

g) Design of wrapper

The overall design also plays a vital role in attracting the consumer. Mostly the children of 10-18

years are so sensitive to the design of wrapper. The companies try their best to create attractive design of packaging

h) Printed Information

Container or wrapper of the product is serves a number of purposes like protection and description of the contents, theft deterrence, and product promotion. The labels on packages are important components of the overall marketing mix and can support advertising claims, establish brand identity, enhance name recognition, and optimize shelf space allocations.

The consumer can change his decision on the basis of information printed on the packaging. Mostly in Merchandises and daily FMCG the consumer can perform evaluation on the basis of printed information.

i) Innovation

Innovative packaging may actually add value to the product if it meets a consumer need such as portion control, recyclability, tamper-proofing, child-proofing, easy-open, easy-store, easy-carry, and non breakability. Manufacturers today strive to have packaging that maintains the key equities of the brand, has stand out appeal on the retailer's shelf, and is sustainable but with lower production costs. The customer can adopt product on the basis of its innovative packaging, which shows the relation between buying behavior and innovation of packaging.

V. Research Methodology

a) Objective

Research objectives include the objective of research of the researcher before starting any research. The researcher should determine the objective or the goal of the research for the smooth functioning of study. Predetermine objective should be of such that researcher fulfils in the certain period of time at minimum cost.

Following are the research objectives,

- To determine the role of packaging on Consumer Buying Behavior.
- To determine the influence factors of packaging on the consumer buying behavior.
- To know the most important factor of packaging on the consumer behavior.
- i. *Sampling*
- ❖ Sample Size : 150
- Sample Frame : Patan District
- Sampling Method: Simple Random Sampling
- Constraints: Time, No. of respondent, Biased opinion
- Sampling Error: Response–145, Non-response 05
- Survey : Questionnaire

b) Hypothesis

- H1: there is relationship between Buying Behavior and Packing color
- H2: there is relationship between Buying Behavior and Background of Packing.
- H3: there is relationship between Buying Behavior and Quality of Packing.
- H4: there is relationship between Buying Behavior and Font Style.
- H5: there is relationship between Buying Behavior and Wrapper Design.
- H6: there is relationship between Buying Behavior and Printed Information.
- H7: there is relationship between Buying Behavior and Packing Innovation.

Dependent Variable

Consumer Buying Behavior

Independent Variable

Packaging color

Background Image

Packaging Material

Font Style

Design of wrapper

Printed Information

Innovation

Each of above mentioned variable was measure by asking the seven questions by using the 5-points itemized rating type scale ranging from (1) strongly disagree to (5) strongly agree

VI. METHODOLOGY

To make analysis of data it will use SPSS software in which we will make analysis in to two parts where part one will lead descriptive statistics that will be use to "describe and summarize data and include measures of central tendency (average) and dispersion (the spread of data or how close each other is to the measure of central tendency)"

1. Descriptive analysis

It is used first techniques for generating result is descriptive statistics. It shows minimum, maximum, and mean values of data.

2. Scattered plots

A scatter plot is a type of mathematical diagram using Cartesian coordinates to display values for two variables for a set of data. The data is displayed as a collection of points, each having the value of one variable determining the position on the horizontal axis and the value of the other variable determining the position on the vertical axis. This kind of plot is also called a scatter chart,

3. Correlation

The Pearson's correlation is used to find a correlation between at least two continuous variables. The value for a Pearson's can fall between 0.00 (no correlation) and 1.00 (perfect correlation). Other factors such as group size will determine if the correlation is significant. Generally, correlations above 0.80 are considered pretty high.

4. Multiple regressions

Linear regression analysis estimates the coefficients of a linear equation, involving one or more independent variables, that best predict the value of the dependent variable.

VII. EMPIRICAL FINDINGS

a) Reliability Test

i. Dependent Variable

The Value of Cronbach's Alpha is bigger then 0.7 and also positive, which shows the reliability of dependent variables.

Reliability Statistics				
Cronbach's Alpha	N of Items			
0.782	2			

ii. Independent Variable

The data of independent variables or predictors is reliable. Because the value of Cronbach's Alpha is 0.858 which is greater then 0.7. The value is also positive, so the data used for analysis is reliable.

Reliability Statistics

Cronbach's Alpha	N of Items
0.858	7

b) Descriptive Analysis

Table: 5.1
Descriptive Statistics

	N	Minimum	Maximum	Mean	Std. Deviation
Buying_Behavi or	145	1	5	3.73	0.920
Valid N (listwise)	145				

In the above table 5.1 the minimum values, maximum values, mean values and the values of standard deviation of dependent Variable have been shown. Mean value provides the idea about the central tendency of the values of a variable. Number of

observations of each variable is 145. Standard deviation and the extreme values (minimum in comparison to maximum value) give the idea about the dispersion of the values of a variable from its mean value. The Minimum value is 1 while Maximum value is 5. The Mean value is 3.73 with standard deviation of 0.92

*Table : 5,2*Descriptive Statistics

	N	Minimum	Maximum	Mean	Std. Deviation
Packing_Color	145	1	5	3.55	0.924
Valid N (listwise)	145				

In the above table 5.2 the minimum values is 1, maximum values 5, and mean values 3.55 while the values of standard deviation is 0.924. Mean value provides the idea about the central tendency of the values of a variable. Number of observations of each variable is 145.

*Table : 5.3*Descriptive Statistics

	N	Minimum	Maximum	Mean	Std. Deviation
Background	145	1	5	3.66	0.942
Valid N (listwise)	145				

The above table 5.3 the minimum value of 1 and maximum value of 5. The values can be deviated by 0.942. Which means that the mean value can varied by +0.942 or -0.942.

Table: 5.4
Descriptive Statistics

	Ν	Minimum	Maximum	Mean	Std. Deviation
Quality_Packing	145	1	5	3.72	0.924
Valid N (listwise)	145				

The above table 5.4 the minimum value of 1 and maximum value of 5. The values can be deviated by 0.924. Which means that the mean value can varied by +0.924 or -0.924.

Table : 5.5

Descriptive Statistics

	N	Minimum	Maximum	Mean	Std. Deviation
Font_Style	145	2	5	3.71	0.849
Valid N (listwise)	145				

In the above table 5.5 the minimum values is 1, maximum values 5, and mean value is 3.71 while the values of standard deviation is 0.849. Mean value provides the idea about the central tendency of the values of a variable. Number of observations of each variable is 145.

*Table : 5.6*Descriptive Statistics

	N	Minimum	Maximum	Mean	Std. Deviation
Wraper_Design	145	1	5	3.70	0.927
Valid N (listwise)	145				

In the above table 5.6 the minimum values is 1, maximum values 5, and mean value is 3.70 while the values of standard deviation is 0.927. Mean value provides the idea about the central tendency of the values of a variable

Table: 5.7
Descriptive Statistics

	N	Minimum	Maximum	Mean	Std. Deviation
Printed_informa- tion	145	1	5	3.68	0.992
Valid N (listwise)	145				

In the above table 5.7 the minimum values is 1, maximum values 5, and mean value is 3.68 while the values of standard deviation is 0.992. Mean value provides the idea about the central tendency of the values of a variable

Table: 5.8

Descriptive Statistics

	Ν	Minimum	Maximum	Mean	Std. Deviation	
Packing_Inno- vation	145	1	5	3.55	0.953	
Valid N (listwise)	145					

In the above table 5.9 the minimum values is 1, maximum values 5, and mean value is 3.55 while the values of standard deviation is 0.953. Mean value provides the idea about the central tendency of the values of a variable.

c) Scatter-Plot Matrix

Figure: 5.9

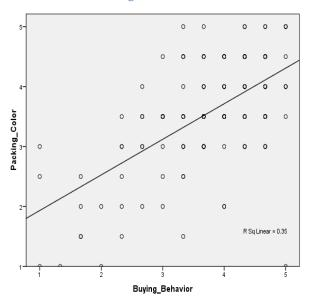


Figure 5.9 shows the results of scatter plot matrix where we intend to have some idea about the relationship between buying behavior and color of packaging. If we observe then the flow of line is come from right to left which shows the positive relationship between buying behavior and color of packaging. This means that if the attractive colors are used in packaging then consumer will purchase product and the above results have been confirmed by the table of correlations.

Figure : 5.10

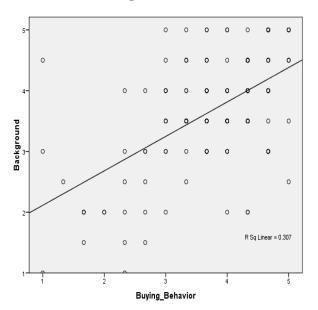


Figure 5.10 shows the results of scatter plot matrix where we intend to have some idea about the relationship between buying behavior and background of packaging. If we observe then the flow of line is come from right to left which shows the positive relationship between buying behavior and color of packaging. This means that if the attractive background is used in packaging then consumer will purchase product and the above results have been confirmed by the table of correlations.

Figure : 5.11

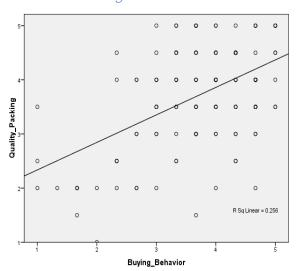


Figure 5.11 shows the results of scatter plot matrix where we intend to have some idea about the relationship between buying behavior and quality of packaging. If we observe then the flow of line is come from right to left which shows the positive relationship between buying behavior and quality of packaging. This means that if the fine quality is used in packaging material then consumer will attract and the above results have been confirmed by the table of correlations.

Figure : 5.12

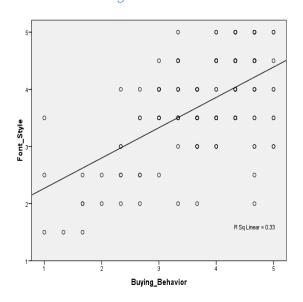


Figure 5.12 shows the results of scatter plot matrix where we intend to have some idea about the relationship between buying behavior and font style used in packaging. If we observe then the flow of line is come from right to left which shows the positive relationship between buying behavior and quality of packaging.

Figure : 5.13

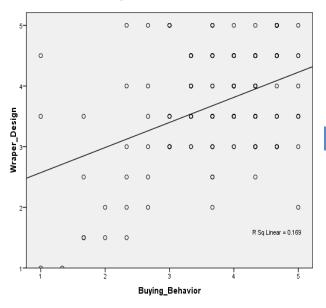


Figure 5.13 shows the results of scatter plot matrix where we intend to have some idea about the relationship between buying behavior and design of wrapper. If we observe then the flow of line is come from right to left which shows the positive relationship between buying behavior and wrapper design. This means that attractive wrapper will attract consumer and the above results have been confirmed by the table of correlations.

Figure : 5.14

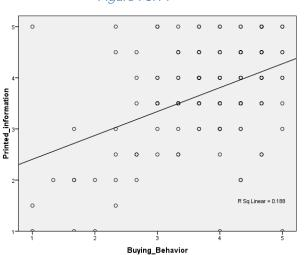
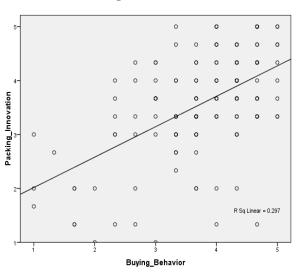


Figure 5.14 shows the results of scatter plot matrix where we intend to have some idea about the relationship between buying behavior and design printed information. If we observe then the flow of line is come from right to left which shows the positive relationship between buying behavior and wrapper design. This means that if the printed information is used in packaging then consumer will attract and the above results have been confirmed by the table of correlations.

Figure 5.15 shows the results of scatter plot matrix where we intend to have some idea about the relationship between buying behavior and Packaging Innovation. If we observe then the flow of line is come from right to left which shows the positive relationship between buying behavior and wrapper design. This means that if the printed information is used in packaging then consumer will attract

Figure : 5.15



Correlations

Hypothesis: 1

H1: there is relationship between Buying Behavior and Packing color

Table: 5.16 Correlations

		Buying_Behavior	Packing_Color
	Pearson Correlation	1	.591
Buying_Behavior	Sig. (2-tailed)		.000
	Ν	145	145
	Pearson Correlation	.591	1
Packing_Color	Sig. (2-tailed)	.000	
	N	145	145

^{**.} Correlation is significant at the 0.01 level (2-tailed).

Table 5.16 represents the table of correlations. Where two variables - buying behavior and Packing color- are positively correlated (r= .591, p = .000). There is moderate relation between these two variables which is significant. So Hypothesis is accepted.

So we can say that the attractive packaging color can attract consumer. Consumer likes the colored

packaging. It also implies that using attractive colors in packaging we can grab customer attention.

Hypothesis: 2

H2: there is relationship between Buying Behavior and Background of Packing.

Table: 5.17

Correlations

		Buying_Behavior	Background
	Pearson Correlation	1	.554
Buying_Behavior	Sig. (2-tailed)		.000
	N	145	145
	Pearson Correlation	.554	1
Background	Sig. (2-tailed)	.000	
	N	145	145

^{**.} Correlation is significant at the 0.01 level (2-tailed).

Table 5.17 represents the table of correlations. Where two variables – buying behavior and Background of Packing are positively correlated (r=.554, p=.000). There is moderate relation between these two variables which is significant. So H2 is accepted.

It means that the customer can adopt product on the behalf of its packaging background. This result is also useful to marketer so that they create products with best possible background image.

Hypothesis: 3

H3: there is relationship between Buying Behavior and Quality of Packing.

Table : 5.18

Correlations

_		Buying_Behavior	Quality_Packing
	Pearson 1 Correlation 1		.506
Buying_Behavior	Sig. (2-tailed)		.000
	N	145	145
Quality_Packing	Pearson Correlation	.506	1
	Sig. (2-tailed)	.000	
	N	145	145

^{**.} Correlation is significant at the 0.01 level (2-tailed).

Table 5.18 represents the table of correlations. Where two variables buying behavior and Quality of Packing are positively correlated (r=.506, p=.000). There is moderate relation between these two variables which is significant. H3 cannot reject.

The result is clears that the consumer also evaluates the products on the behalf of its packaging quality. The better quality of package is proffered by customer.

Hypothesis: 4

H4: there is relationship between Buying Behavior and Font Style.

*Table : 5.19*Correlations

		Buying_Behavior	Font_Style
	Pearson Correlation	1	.574
Buying_Behavior	Sig. (2-tailed)		.000
	N	145	145
	Pearson Correlation	.574	1
Font_Style	Sig. (2-tailed)	.000	
	N	145	145

^{**.} Correlation is significant at the 0.01 level (2-tailed).

Table 5.19 represents the table of correlations. Where two variables buying behavior and Font Style are positively correlated (r= .574, p = .000). There is moderate relation between these two variables which is

significant. So H4 is accepted.

The result identifies that the font styles are also liked by customer. Consumer wants to have new experiments with font style.

Hypothesis: 5

H5: there is relationship between Buying Behavior and Wrapper Design.

Table: 5.20 Correlations

		Buying_Behavior	Wraper_Design
	Pearson Correlation	1	.411
Buying_Behavior	Sig. (2-tailed)		.000
N		145	145
Wraner Design	Pearson Correlation	.411	1
	Sig. (2-tailed)	.000	
	Ν	145	145

^{**.} Correlation is significant at the 0.01 level (2-tailed).

Table 5.20 represents the table of correlations. Where two variables buying behavior and Wrapper Design are positively correlated (r= .411, p = .000). There is moderate relation between these two variables which is significant. So H5 is accepted.

Hypothesis: 6

H6: there is relationship between Buying Behavior and Printed Information.

Table : 5.21

Correlations

		Buying Behavior	Printed Information
Buying_Behavior	Pearson Correlation	1	.433
	Sig. (2-tailed)		.000
	N	145	145
Printed_information	Pearson Correlation	.433	1
	Sig. (2-tailed)	.000	
	N	145	145

^{**.} Correlation is significant at the 0.01 level (2-tailed).

Table 5.21 represents the table of correlations. Where two variables buying behavior and Printed Information positively correlated (r = .433, p = .000).

There is moderate relation between these two variables which is significant. We will accept H1 and reject H0.

Hypothesis: 7

H7: there is relationship between Buying Behavior and Packing Innovation.

Table: 5.22
Correlations

		Buying Behavior	Packing Innovation
	Pearson Correlation	1	.545
Buying_Behavior	Sig. (2-tailed)		.000
	N	145	145
Packing_Innovation	Pearson Correlation	.545	1
	Sig. (2-tailed)	.000	
	N	145	145

^{**.} Correlation is significant at the 0.01 level (2-ailed).

Table 5.22 represents the table of correlations. Where two variables buying behavior and Printed Information positively correlated (r= .545, p = .000). There is moderate relation between these two variables which is significant. So there is significant relationship between Buying Behavior and Packing Innovation.

e) Regression Analysis

Model Summary

Model	R	R Square	Adjusted R Std. Error of the Square Estimate	
1	.729ª	.531	.507	.646

In above table the R is multiple correlation coefficient, its value is 0.729. While Adjusted R Square shows the ratio of interdependence. Value of adjusted R square is 0.507 which is multiply by 100. It that means 50.7% of the variance in the dependent variable can be predicted from Independent variable.

ANOVA^b

Мос	del	Sum of Squares	df	Mean Square	F	Sig.
1	Regression	64.787	7	9.255	22.191	.000ª
	Residual	57.139	137	.417		
	Total	121.926	144			

The significant level in ANOVA table shows that the combination of variables significantly predicts the dependant variable.

Co-efficients^a

Model		Unstandardized Coefficients		Standardized Coefficients	t	Sig.
		В	Std. Error	Beta		Ü
	(Constant)	.274	.297		.925	.000
	Packing_Color	.237	.079	.238	2.988	.003
Background Quality_Packing	.208	.074	.213	2.821	.004	
	Quality_Packing	.059	.079	.059	.748	.001
'	Font_Style	.247	.084	.228	2.938	.004
	Wraper_Design	.040	.076	.040	.520	.004
	Printed_information	.070	.070	.075	.993	.002
	Packing_Innovation	.171	.074	.177	2.294	.003

a. Dependent Variable: Buying Behavior

Model for Role of Packaging on Buying Behavior

The objective of the regression in this study is to find such an equation that could be used to find the impact of predictors on dependent variable. The specified regression equation takes the following form:

$$S = \alpha + \beta 1(PC) + \beta 2(BI) + \beta 3(PM) + \beta 4(FS) + \beta 5(DOR) + \beta 6(PI) + \beta 7(INV)$$

Where

Packaging color = PC Background Image = BI Font Style= FS Packaging Material = PM Design of wrapper = DOR Printed Information = PI Innovation = INV

So equation comes as

Consumer Buying Behavior = 0.274 + 0.237(PC) +0.208 (BI) + 0.059(RM) + 0.247(FS) + 0.040(DOR) +0.070(PI) + 0.171(INV)

The significant levels of packing color, back ground of packing, quality of packing, font style, wrapper design, printed information and innovative packing are 0.003, 0.005, 0.001, 0.004, 0.004, 0.002, and 0.003 respectively. This test shows that the coefficients of the predictor are statistically significant at less than five percent level of significance. So we will reject Ho and accept H1.

VIII. Conclusions

Results of research on role of packaging on consumer's buying behavior stipulated following conclusions:

Package could be treated as one of most valuable today's marketing communications, necessitating more detail analysis of its elements

- and an impact of those elements on consumers buying behavior.
- Appropriate and vivid picture or packaging color which delivers them a happy feeling, or an easy handle/open/dose/dispose package shape. All these elements contribute each important effort to catch consumers' attention and interest. Besides each element's single function, we think that a good combination of those elements may let the product more eye-catching and attractive.
- The impact of package and its elements on consumer's purchase decision can be revealed by analyzing an importance of its separate elements for consumer's choice. For this purpose main package's elements could be identified: graphic, color, size, form, and material of packaging are considered, wrapper design, printed information, innovation while product information, producer, country-of-origin and brand are considered as important ones. Moreover, the impact of package elements on consumers purchase decisions should be evaluated depending on the consumer's involvement level, time pressure or individual characteristics of consumers.
- Empirically testing the research model proposed, package elements having the ultimate effect on consumer choice in a case of different products from group of convenience goods were determined:
- It has revealed that elements of package are the most important for consumer's purchase decision. For a major part of consumers' a size and material are the main visual elements, while product information is also the main verbal elements when purchasing milk and washing-powder.

- Results of analyzing the impact of package elements on consumers purchase decisions depending on level of involvement correspond with those of theoretical studies and let us stating that visual elements of package have relatively stronger influence on consumer's purchasing when they are in the level of "low involvement", in opposite to those who are in the level of "high involvement".
- Packaging has a better reach than advertising does, and can set a brand apart from its competitors. It promotes and reinforces the purchase decision not only at the point of purchase, but also every time the product is used. Packaging in different serving sizes can extend a product into new target markets or help to overcome cost barriers. Packaging can even drive the brand choice (especially in the context of children's products).
- Research into packaging has found that different packaging cues impact how a product is perceived. Often the packaging is perceived to be part of the product and it can be difficult for consumers to separate the two (the concept of gestalt). Aspects such as packaging color, typography, illustrations and graphics can influence how a product is perceived.
- According to my research, I found out that most consumers like the product quality after they purchased their desired packaged products. Based on those facts, we can not say there is a 100% equal relationship between good package and good product quality, but there is a positive thinking and trend about well-designed package shows high product quality. As a matter of fact, people are becoming more and more demanding; packaging has been gradually shown his important role in a way to serving consumer by providing information and delivering functions. With its functionality to ease and to communicate with consumers, there is no doubt about increasingly important role of packaging as a strategic tool to attract consumers' attention and their perception on the product quality.

IX. Recommendations

- ➤ Brand is important and its strategy is in consideration in the units. Product packaging is valuable for brand equity, product differentiation, market segmentation, new product introduction, pricing, promotion etc. Brand name using plan implementation must be effective in the units.
- All the marketing units pay attention for good packaging. They accept that poor packaging is one of the causes of product failure in the market. It is necessary to set the packaging standard and to implement accordingly for better protection and promotion of a product.

- Consumer new product manufacturers mostly use the label in their products. Basically they describe that made it, where it was made, when it was made, what it contains, how to use it etc. Further more they believe that the consumers are properly guided by label to use the products. The information given in the label and its value have to be highlighted while promoting the product in the market. It must also be more useful technically.
- Researcher believes that culture difference does have an impact on companies' initiatives to design the product package, for instance, during our research; the choices of packaging colors are quite different between the West and Far East. Thus, we think that it is important for international companies to take a consideration of culture differences when they design the product package.

References Références Referencias

- 1. Adelina Broadbridge & Henry Morgan (2007), consumer buying behavior and perception toward retail brand baby products.
- Ampuero, O. and Vila, N. (2006), consumer perceptions of product packaging,
- Ampuero, O., & Vila, N. (2006). Consumer perceptions of product packaging. Journal of Consumer Marketing, 23(2), 100-112.
- 4. Barber, N., Almanza, B.A., & Donovan, J.R. (2006), motivational factors of gender, income and age on selecting a bottle of wine. International Journal of wine marketing, 18 (3), 218-232.
- Barber, N., Almanza, B.A., & Donovan, J.R. (2006). Motivational factors of gender, income and age on selecting a bottle of wine. International Journal of Wine Marketing, 18 (3), 218-232.
- 6. Bloch, P. H. (1995), seeking the ideal form: product design and consumer Response, journal of marketing, 59(July), 16-29.
- Bloch, P. H. (1995). Seeking the ideal form: product design and consumer response. Journal of Marketing, 59 (July), 16-29.
- Butkeviciene, V., J. Stravinskiene and A. Rutelione (2008). 'Impact of consumer package communication on consumer decision making process', Inzinerine Ekonomika-Engineering Economics(1), pp. 57-65.
- Butkeviciene, V., J. Stravinskiene and A. Rutelione (2008). 'Impact of consumer package communication on consumer decision making process', Inzinerine Ekonomika-Engineering Economics(1), pp. 57-65.
- 10. Bytyqi Hysen*, Vegara Mensur (2008), analysis of consumer behavior in regard to dairy products in Kosovo, Agric. Res., 2008, 46(3).
- 11. Erzsebet Hetesi1 Zoltan Veres (2007) , An empirical investigation on loyalty The case of packaging industry.

- 12. Gonzalez M. P., Thorhsbury S., & Twede D. (2007), packaging as a tool for product development: Communicating value to consumers, journal of food distribution research, 38 (1), 61-66.
- 13. Gonzalez M. P., Thorhsbury S., & Twede D. (2007). Packaging as a tool for product development:
- 23. Communicating value to consumers. Journal of Food Distribution Research, 38 (1), 61-66.
- Grossman, R. P., & Wisenblit, J. Z. (1999). what we know about consumers' color choices. journal of marketing Practice: applied marketing science, 5 (3), 78-88.
- Grossman, R. P., & Wisenblit, J. Z. (1999). What we know about consumers' color choices. Journal of Marketing Practice: Applied Marketing Science, 5 (3), 78-88.
- 16. H Ahasanul ,(K Ali 2009),Factors influencing buying behavior of piracy impact to malaysian market international review of business research Papers Vol.5 No. 2 March 2009 Pp. 383-401.
- 17. John Th gersen (2000), The ethical consumer moral norms and packaging choice. Journal of consumer policy Kluwer Academic Publishers. Printed in the Netherlands. Journal of consumer marketing, 23/2, 2006, pp. 100-112.
- 18. Judy Rex, Stuart Wai and Antonio Lobo (2003), an exploratory study into the impact of color and packaging as stimuli in the decision making rocess for a low involvement non-durable product, faculty of business and enterprise, swinburne university of technology.
- 19. K Rita (2009), impact of package elements on consumer purchase, Kauno technologijos universitetas, Lietuva, ekonomika ir vadyba.
- 20. K Sony (2008), consumer responses toward attribute framing in product packaging, department of management Airlangga University Assoc. Professor Jane (2005), consumer response to sponsorship leveraged packaging (SLP), school of management and marketing university of Southern Queensland West Street.
- 21. Kriti Bardhan Gupta (2009), consumer behaviour for food products in India ,19th annual world symposium Indian institute of management.
- Kuvykaite, R. (2001). Gaminio marketingas. Kaunas: Technologija. Madden, T. J., Hewett, K., & Roth, M. S. (2000). Managing images in different cultures: A cross-national study of color meanings and preferences. Journal of International Marketing, 8(4), 90-107.
- 23. L Alice (2006), the power of packaging, united states of america, pp 186-216.
- 24. L Renaud(2007), The influence of label on wine consumption: its effects on young consumers' perception of authenticity and purchasing behavior, Bologna, Italy.

- 25. Liang Lu (2008) Packaging as a strategic tool University of Halmstad school of Business and Engineering.
- Maiksteniene, K. and V. Auruskeviciene (2008). 'Manufacturer and retailer brand acceptance under different levels of purchase involvement', Inzinerine Ekonomika-Engineering Economics(1), pp. 90-96.
- 27. P.H.K.Prathiraja and A.Ariyawardana (2003), impact of nutritional labeling on consumer buying behavior, Sri Lankan Journal of agricultural economics. Vol. 5, No. 1, 2003.
- 28. Pires Gon_calves, Ricardo (2008), product characteristics and quality perception, university at Aut`onoma de Barcelona.
- 29. Prendergast, G.; Pitt, L. (1996). Packaging, marketing, logistics and the environment: are there trade-offs? International Journal of Physical Distribution & Logistics Management, 26 (6), 60-72.
- 30. Renee Wever, Berny de Vries (2006), sales performance of packaging for consumer electronics products, delft university of technology.
- 31. Rettie, R., & Brewer, C. (2000). The verbal and visual components of package design. Journal of Product Brand Management, 9 (1), 56-70.
- 32. Rita Kuvykaite1, Aisté Dovaliene2, Laura Navickiene3 (2009), Impact of package elements on the consumer purchase decision economics & msanagment.
- 33. Rundh, B. (2005). The multi-faceted dimension of packaging. British Food Journal, 107 (9), 670-684.
- 34. S Bed (2008), new consumer products branding, packaging and labeling in Nepal, the Journal of Nepalese business studies, Vol. V No. 1.
- 35. S Katharina and Rolf Wüstenhagen* (Sept. 1, 2005), the Influence of Eco-labeling on consumer behavior, institute for economy and the environment (IWOe-HSG), University of St. Gallen, Switzerland.
- 36. S Nuntasaree and Dr. E Barry (2008), a model of male consumer behavior in buying skin care products in Thailand, ABAC Journal Vol. 29, No. 1.
- 37. Silayoi, P., & Speece, M. (2004). Packaging and purchase decisions: An exploratory study on the impact of involvement level and time pressure. British Food Journal, 106 (8), 607-628.
- 38. Silayoi, P., & Speece, M. (2007) The importance of packaging attributes: a conjoint analysis approach. European Journal of Marketing, 41 (11/12), 1495-1517.
- 39. Smith, P., & Taylor, J. (2004). Marketing communications: an integrated approach (4th edition). London: Kogan Page.
- 40. Sogn-Grundvag, G., & Østli, J. (2009). Consumer evaluation of unbranded and unlabelled food products: the case of bacalhau. European Journal of Marketing, 43 (1/2), 213-228.
- 41. Underwood, R. L. (2003). The communicative power

- of product packaging: creating brand identity via lived and mediated experience. Journal of Marketing Theory and Practice, Winter, 62-76.
- 42. Underwood, R. L., Klein, N. M., & Burke, R. R. (2001). Packaging communication: attentional effects of product imagery. Journal of Product & Brand Management, 10 (7), 403-422.
- 43. Vazquez, D., Bruce, M., & Studd, R. (2003). A case study exploring the packaging design management process within a UK food retailer. British Food Journal, 105 (9), 602-617.
- 44. Vila, N., & Ampuero, O. (2007). The role of packaging in positioning an orange juice. Journal of Food Products Marketing, 13 (3), 21-48.
- 45. Wells, L. E., Farley, H., & Armstrong, G. A. (2007). The importance of packaging design for own-label food brands. International Journal of Retail & Distribution Management, 35 (9), 677-690.
- 46. Young, S. (2006). Measuring success: Using consumer research to document the value of package design. Design management review, 17 (2), 60-65.

WEBLIOGRAPHY

- Bubley packaging research, http://www.bubley. com/t-scopes/research.html
- Miriam Webster dictionary,
- http://www.m-w.com/dictionary/gestalt
- Wikipedia Online Encyclopedia,
- http://en.wikipedia.org/wiki/Tachistoscope

BOOKS

- 1. Keller, K. L. (2003). Strategic brand management: Building, measuring and managing brand equity, 2nd ed., Englewood Cliffs, NJ: Prentice-Hall.
- 2. Kotler, Ph. (2003) Marketing management, 9th ed. Upper Saddle River: Prentice-Hall.

This page is intentionally left blank