

GLOBAL JOURNAL OF RESEARCHES IN ENGINEERING : C CHEMICAL ENGINEERING

Volume 15 Issue 2 Version 1.0 Year 2015

Type: Double Blind Peer Reviewed International Research Journal

Publisher: Global Journals Inc. (USA)

Online ISSN: 2249-4596 & Print ISSN: 0975-5861

Hybrid Model and Optimization of Bioreactor of Wastewater

By Ghanim. M. Alwan

University of Technology Baghdad, Iraq

Abstract - This work deals with modeling and operation optimization of lab-scale continuous biochemical reactor. Wastewater is feeding to reactor contaminated with different concentration of glucose. The reactor is non-linear with stochastic changing in optimum operating conditions. Simulated model could develop the process and generate extra-confirmed data. The selected process variables are: dilution rate (D), feed substrate concentration (Si), pH and temperature (T). Simulated model could develop the process and generate extra-confirmed data. The effect of D was observed within Si of 20 g/L, while pH and T are affecting within Si of 60 g/L.Si has major effect on dynamic characteristics of the reactor. Reasonable agreement has been found when compared the simulated result with the previous work .Optimization technique helps the decision maker to select best operating conditions. This could reduce the risk of experimental runs and consumed cost for operating and design. Global Genetic algorithm (GA) has been found more reliable than deterministic search for the bioreactor. Optimization results are based on maximizing biomass growth. Optimal results indicate that maximum biomass concentration (X) is 80.57 g/L could be obtained at high value of Si (197.56 g/L) and low D (0.1hr-1).Si is sensitive variable for stochastic mutation of biomass growth.

Keywords: biochemical reactor; stochastic optimization; simulation.

GJRE-C Classification: FOR Code: 090499, 090409



Strictly as per the compliance and regulations of:



© 2015. Ghanim. M. Alwan This is a research/review paper, distributed under the terms of the Creative Commons Attribution-Noncommercial 3.0 Unported License http://creativecommons.org/licenses/by-nc/3.0/), permitting all non commercial use, distribution, and reproduction in any medium, provided the original work is properly cited.

Hybrid Model and Optimization of Bioreactor of Wastewater

Ghanim, M. Alwan

Abstract- This work deals with modeling and operation optimization of lab-scale continuous biochemical reactor. Wastewater is feeding to reactor contaminated with different concentration of glucose. The reactor is non-linear with stochastic changing in optimum operating conditions. Simulated model could develop the process and generate extra-confirmed data. The selected process variables are: dilution rate (D), feed substrate concentration (Si), pH and temperature (T). Simulated model could develop the process and generate extra-confirmed data. The effect of D was observed within Si of 20 g/L, while pH and T are affecting within Si of 60 g/L.Si has major effect on dynamic characteristics of the reactor. Reasonable agreement has been found when compared the simulated result with the previous work .Optimization technique helps the decision maker to select best operating conditions. This could reduce the risk of experimental runs and consumed cost for operating and design. Global Genetic algorithm (GA) has been found more reliable than deterministic search for the bioreactor. Optimization results are based on maximizing biomass growth. Optimal results indicate that maximum biomass concentration (X) is 80.57 g/L could be obtained at high value of Si (197.56 g/L) and low D (0.1hr-1).Si is sensitive variable for stochastic mutation of biomass growth.

Keywords: biochemical reactor; stochastic optimization; simulation.

I. Introduction

ee [1] and Kapadia etal. [2] described the concept and applications of the biochemical reactors. The stirred-tank bioreactor is one of the most commonly used types for large scale production in industrial applications such as food, pharmaceuticals, various commodity and specialty chemicals. It is used mainly in two modes: the continuous mode and the fedbatch mode. In the continuous mode, the limiting substrates are constantly added to the reactor, while the output stream is simultaneously removed at the same rate, to keep the reactor volume constant. The continuous stirred biochemical reactor is widely used in the treatment of liquid wastes. Its process kinetic can be characterized by the following reaction scheme:

Substrate → Biomass +Gas

Henson [3] explained that as compared to conventional chemical reactors, bioreactors present

unique modeling and control challenges due to complexity of the underlying biochemical reactions.

Karadag and Puhakka [4] and Garhyan etal.[5] studied the bioreactor performance using mixed cultures influenced by several operational parameters which affect its static and dynamic behavior such as: dilution rate, feed substrate concentration pH, hydraulic retention time, organic loading rate and temperature. In particular, the role of pH seems the most important parameter in the regulation of enzymes pool production. Ruggeri etal. [6] indicated that the pH adjustments validated the dynamics of the system. Charoenchai, et al. [7] concluded that the temperature is a variable that directly affects the growth rate of organisms.

Annamalai and Doble [8] had found the mathematical modeling of fermentation process helps to; elucidate the mechanism of production process, estimate kinetic parameters such as specific growth rate of biomass and product formation rate develop the understanding between effects of operational conditions on production, and reduce laboratory experiments thereby saving time and resources.

Alhumaizi and Ajbar [9] and Shimizu [10] proved the biological processes are inherently very nonlinear and had frequently been changing optimum operating conditions. Many available mathematical models for biological reactions were not suitable for a control design since no accurate biological law had been proposed.

Kapadia etal.[11] proposed a novel robust controller for a continuous stirred biochemical reactor that controls the culture dilution rate into the reactor in order to maximize a cost function representing the biomass yield.

Genetic algorithm (GA) is global stochastic search based on mechanics of natural selection and natural genetics.GA is based on Darwin's theory of 'survival of the fittest'. There are several genetic Such as: selection, crossover operators. mutation...etc. Gupta and Srivastova [12] concluded deterministic algorithms for function optimization are generally limited to convex regular functions. However, many functions are either not differentiable or needed a lot of difficult mathematical treatment: decomposition, sensitivity computing...etc.

II. SCOPE OF THE WORK

The objective of this work is to simulated hybrid model for lab-scale biochemical reactor. Study of effect of effective process variables on dynamic behavior of the reactor. The system is non-linear with stochastic mutations in operating conditions. Reasonable simulated model can generate confirmed data for formulating the optimization problem. Stochastic globe genetic algorithm search is implementing to select the best operating conditions.

III. DYNAMIC OF HYBRID MODEL

Dynamic modeling for optimization and control requires models that describe the essential dynamic characteristics of the process under study. In the present work, the following assumptions have been adopted for the model:

- 1. Homogenous liquid-phase system.
- 2. Non-isothermal conditions.

- 4. Pseudo first order irreversible reaction.
- 5. Constant hold-up.
- 6. Follow the Monod law.

The component material balances for biomass(X) and substrate(S) are:

$$dX/dt = r1(F/V) X$$
 (1)

$$dS/dt = (F/V) Si - (F/V) S - r2$$
 (2)

In addition, the reaction rate equations are:

$$r1 = \mu(s) X1 \tag{3}$$

(6)

And,
$$Y = r1/r2$$
 (4)

For Monod law;

$$\mu(s) = (\mu \max *S)/(Km+S)$$
 (5)

 μ max=-40.5+11.78pH-0.0691pH^2+1.65T+0.003T^2-0.468pH.T

Equations (1&2) can be simplified to:

$$dX/dt = (\mu(s) - D)X \tag{7}$$

$$dS/dt = D (Si - S) - (X/Y)\mu(s)$$
 (8)

Where D=F/V

Eq.6 was correlated depended on the experimental data of Lopez etal. [13]. Eqs.6, 7 and 8 represent the hybrid model of reactor.

The simulated model will implement for the wastewater contains glucose with different concentrations from 6.0 to 200.0 gm/L. Temperature of water are varied from 20 to 30 C° and the acidity are

from pH2 to pH4.The kinetic parameters of the biological reaction are; maximum specific growth rate coefficient (μ max=0.3 hr-1), saturation constant (Km=1.0 g/L) and yield (Y=0.4) depended on the results of Lopez etal.[13], Cutlip and Shacham[14].

IV. Results and Discussion

a) Optimal operating Conditions

The initial optimal operating conditions of the system (Table 1) were estimated by the nonlinear Levenberg-Marquardt method with the aid of the MATLAB computer program.

Table 1: Optimum initial operating conditions

_	X(gm/l)	Si(gm/l)	D(hr ⁻¹)	Y(-)	μ(1/hr)
-	0.001	6.0	0.3	0.4	0.4

b) Unsteady State Conditions

The present bioreactor can be viewed as nonlinear dynamic system and the simulation is very useful tool for model validation .The unsteady- state model (Eqs. 7 and 8) are solved numerically using 4th order Runge-Kutta method with the aid of the MATLAB program, starting from steady- state operating conditions (Table1). Figs. 1-7 explain the behaviors of the biochemical process under different operating conditions.

Dynamically, the system behaves as the first-order lag system. The dynamic model appears that the

biomass concentration curves have S-shape and more sluggish when compared with the substrate curves, which have an exponential shape because of the rate of consumed substrate is more than the rate of biomass cell generation in the reactor. The response speed of the biomass and substrate curves increase with Si and decreases with D as shown in Figs.1,2 and 3. The intersection point between two curves indicates to the local optimal point of the system, where the concentration of the biomass equal to that of the substrate. These points are depending on the operating conditions.

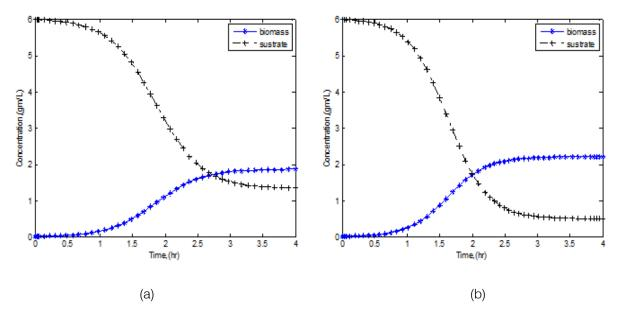


Fig. 1: Unsteady state concentration of biomass and substrate at Si=6 for :(a)D=0.3, (b) D=0.8

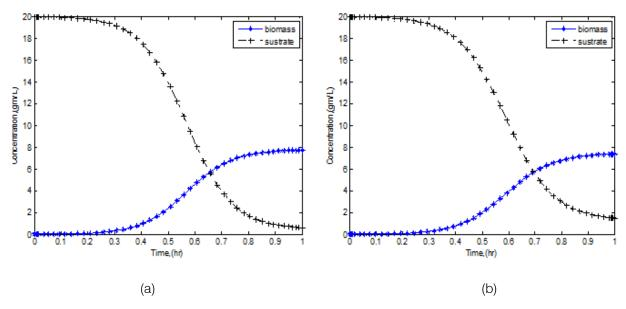


Fig. 2: Unsteady state concentration of biomass and substrate at Si=20 for ;(a) D=0.3, (b) D=0.8

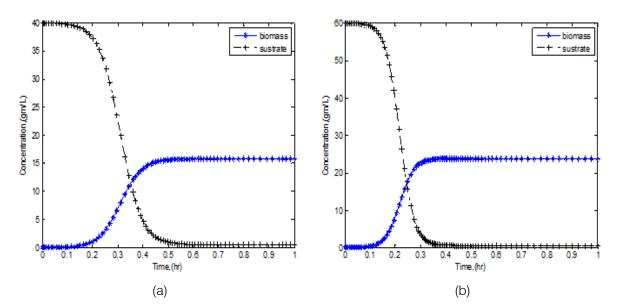


Fig. 3: Unsteady state concentration of biomass and substrate at D=0.3for; (a) Si=40, (b) Si=60

The concentration of the biomass in the reactor decreases with increasing D (Fig. 4a) for low and high Si. In the contrast, the increasing of Si increases the concentration of biomass in the reactor as shown in Fig. 4b.This is due to the fact; that Si has a positive effect on the specific growth rate constant (μ) regarding to the Monod law (Eq.5).While the increasing of D tends to increase the dilution of the substrate which could

moderate the growth rate then reduces the concentration of the biomass in the biochemical reactor. The sensitivity of the process (steady- state gain) against Si (Fig. 4b) is more than that with D (Fig. 4a). The effect of Si is more pronounced at low D as shown in Figure 4. Jarzebski [15] also concluded these behaviors.

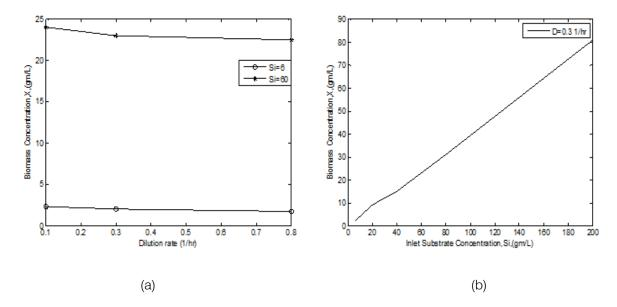


Fig. 4: Biomass concentration as a function of (a) Dilution rate, (b) Inlet substrate concentration

The effect of temperature on the biomass growth rate appears in Figs.5 and 6 at temperature range from 15 to 30°C. The simulated results explain that increasing of temperature enhances the growth rate of the biomass at low and high Si. This increases the

response speed of the biomass concentration. The steady- state value of the biomass concentration was unaffected with increasing of temperature as shown in Figs.5 and 6.

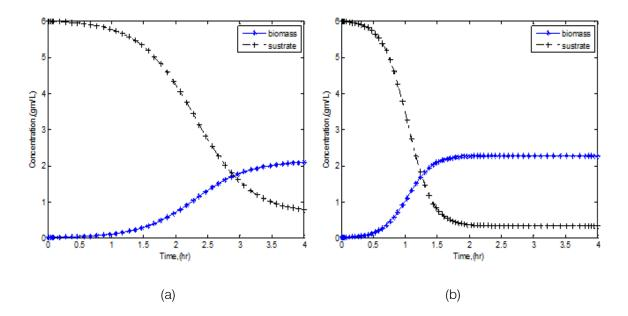


Fig. 5: Effect of temperature on the process at D=0.3 and Si=6 for (a) T=20, (b) T=30

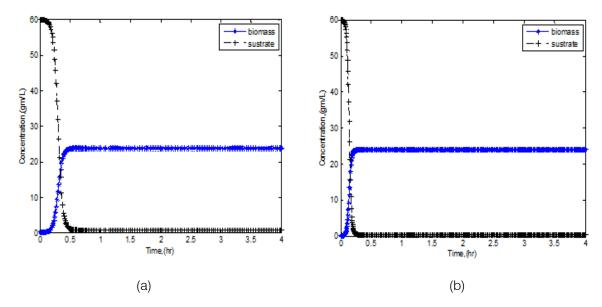


Fig. 6: Effect of temperature on the process at D=0.3 and Si=60 for (a) T=20, (b) T=30

Figs.7 and 8 explain the effect of the water acidity (pH) on biomass growth. The effect was studied for the available data ranged between pH 2 to pH 4. The biomass growth is very slow at low acidity (pH 2) and increased with increasing to pH 4 as shown in Figs 7a and 7b. The concentration of the biomass in the reactor low with the lower feed substrate concentration(Si=6) and pH 2 of water as shown in the Fig. 7a.At high substrate feed concentration(Si=60), the growth of biomass cell would enhanced at low acidity(pH=2) when compared Fig. 7a with Fig. 8 a. Si regarding to the Monod law directly affects the growth rate coefficient (μ) . The final steady- state concentration

of biomass is unaffected by the increasing of pH at high Si as shown in Fig. 8.

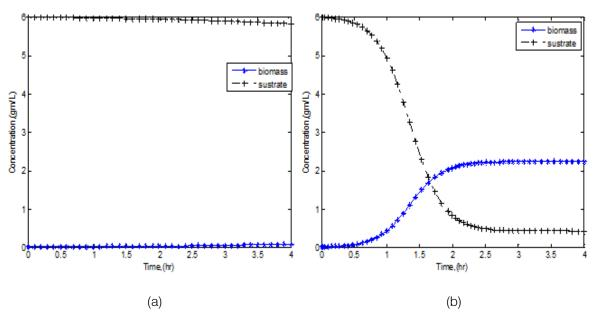


Fig. 7: Effect of pH on the process at D=0.3 and Si=6 for; (a) pH=2, (b) pH=4.

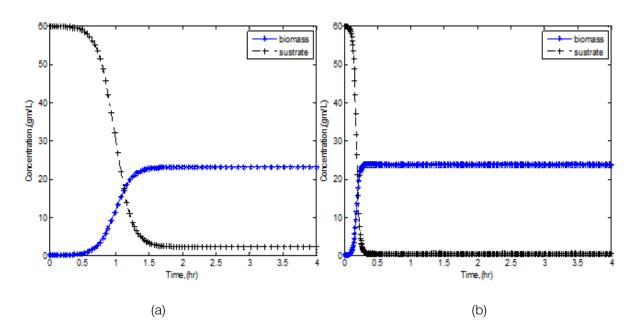


Fig. 8: Effect of pH on the process at D=0.3 and Si=60 for; (a) pH=2, (b) pH=4

Reasonable result can observe when compared the simulated results with these obtained by Cutlip and Shacham [14] as shown in the Fig. 9. The deviation is about 8%. This indicates that the proposed simulated model is agreed for the present biochemical reactor. Therefore, the reliable model could use to generate the desirable data for formulating the optimization equation.

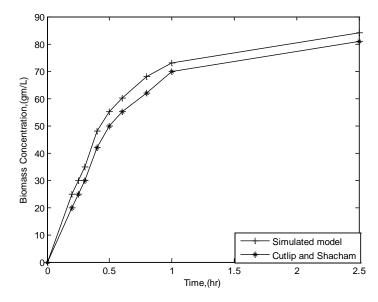


Fig. 9: Comparison with previous work

c) Optimization problem

The available simulated data have been used to correlate the objective (concentration of biomass) with the decision variables to facilitate the optimization scheme. The selected effective decision variables are; dilution rate (D) and inlet concentration of substrate (Si). Nonlinear regression (Levenberg-Marquardt) method was implemented with the aid of the computer program (Statistica version10).

The optimization equation is:

$$6.0 \le Si \le 200$$
 (10)

 $0.1 \le D \le 0.8$

Eq.9 indicates that the dilution rate (D) has negative effect on the biomass concentration while the inlet concentration of substrate (Si) has positive effect.

d) Optimization Technique

The objective is to maximize the biomass concentration in the reactor. The optimization equation (Eq. 9) is interacted and nonlinear, so that the deterministic search is unsuccessful. GA has been found suitable for the present biochemical process. GA is stochastic global search based on mechanics of natural selection. Fig. 9 illustrates the results/solution of the algorithm scheme. The parameters of the GA were adapted, and the selected operators are suitable for solving the problem to obtain the best optimal values. Hybrid function implemented as the combined search between genetic algorithm and pattern search to refine the values of decision variables. 51 generations occurred regarding to the nonlinearity of the process. The adapted operators of GA are explained in the Table 2.

Table 2: Adapted parameters of GA

Population type	Double vector	
Population size	80	
Creation function	Feasible population	
Scaling function	Rank	
Selection function	Roulette	
Crossover function	Scattered	
Crossover fraction	0.8	
Mutation function	Adaptive feasible	
Migration direction	Forward	
Migration fraction	0.1	
Hybrid function	Pattern search	
Number of generation	51	
Function tolerance	1.0E-6	

Table 2 explains the best operators of the genetic algorithms. Fig.10 illustrates the outputs of the algorithms solutions/operators of genetic algorithm.GA is implemented with the pattern search by using the hybrid function as shown in Table 2 to refine the decision variables .The best fitness, best function and score histogram as shown in Figure 10 illustrate that the

maximum biomass concentration is 80.57 g/L.The histogram of decision variables indicates that the optimal values are; Si=197.56 g/L (variable 1) and D=0.1hr-1 (variable 2), which are within the limit of inequality constraints (Eq.10). The histogram of the

variables in Fig.10 indicate that Si (variable 1) is the effective variable on X. Due to the nonlinearity of the bioreactor process, the optimization equation(eq. 9) was solved by (51) generations as shown in Fig.10.

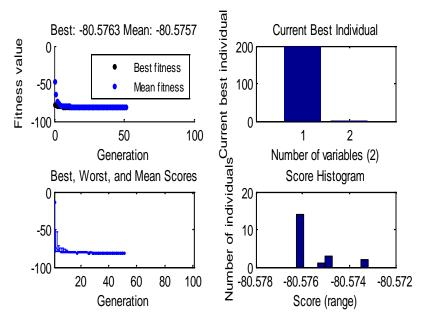


Fig. 10: Results of GA search

The optimal sets of the decision variables are illustrated in Figs.11a and 11b corresponding to the objective X.The scattering and stochastic of the results are appeared in these figures as a results of natural selection by GA. It is found that the optimal values of the dilution rate (D) is approximately constant within its lower bound as explained in Fig.11a.Inlet substrate concentration (Si) is more sensitive to the optimal

objective change(X) as shown in Fig. 11b .This is because of that Si is the effective variable on X as shown in Fig. 10.Si is changed within its upper bound (Fig.11b).These behaviors are because of Si has positive effect while D has negative effect on X as shown in the Eq. 9.This confirmed by Alwan[16] .Optimal values of the two decision variables are stayed within optimal value of X, which equal to 80.57 g/L as shown in Fig. 11.

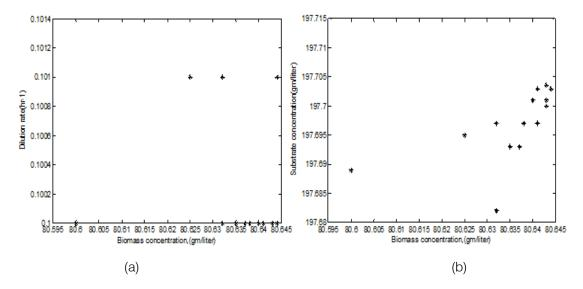


Fig. 11: Stochastic mutation of decision variables corresponding to objective X

Optimization technique is a powerful tool to obtain the desired operating conditions that improves the performance of the reactor. This reduces the risk of experimental runs and consumed cost for design and operation. However, the reliability of the search depends on; the best selection of decision variables, formulation of objective function and the selection of the proper optimization technique. Palonen, etal. [16] was indicated to this conclusion.

V. Conclusions

Simulated model helps study of dynamic characteristics of the biochemical reactor. Reliable model could use to generate extra data in the case of unavailable experimental results. Effect of dilution rate was observed at low feed substrate concentration that is within 20 g/L. Effect of pH and temperatures were observed within concentration of 60 g/L. Feed substrate concentration has been found effective process variable on the growth rate of the biomass cell in the reactor. Maximum concentration of the biomass cell could be obtained at high concentration of substrate and low dilution rate. Feed substrate concentration is more sensitive to stochastic mutations of the biomass concentration. Reasonable agreement has obtained when compared the simulated results with the previous work. Stochastic genetic algorithm has been found best global search for the nonlinear biochemical reactor process.

References Références Referencias

- Lee, J.M.(1992). Biochemical Engineering, Englewood Cliffs. NJ, Prentice-Hall..Kapadia, A., Nath,N., Timothy C. Burg, and Dawson, D.(2010),' Lyapunov-Based Continuous-Stirred Tank Bioreactor Control to Maximize Biomass Production Using the Haldane and Monod Specific Growth Model', American Control Conference, Marriott Waterfront, Baltimore, MD, USA, June 30-July 02.
- 2. Henson, M.A.(2003), 'Dynamic Modeling and Control of Yeast Cell Populations in Continuous Biochemical Reactors', Computers and Chemical Engineering, 27, 1125-1199.
- Karadag, D. and Puhakka, J.A.(2010), Effect of Changing Temperature on Anaerobic Hydrogen Production and Microbial Community Composition in an Open-mixed Culture Bioreactor', International Journal of Hydrogen Energy, 35, 10954-10959.
- 4. Garhyan, P., Elnashaie, S., Al-Haddal,S., Ibrahim,G. and Elshisini,S.(2003), Exploration and Explotation of Bifurcation/Chaotic Behavior of a Continuous Fermentor for the Production of Ethanol, Chem.Eng.Sci.58,1497-1496.
- 5. Ruggeri, B., Tommasi, T., and Sassi, G, (2009)' Experimental kinetics and dynamics of hydrogen

- production on glucose by hydrogen forming bacteria (HFB) culture', International Journal of Hydrogen Energy, 34,753-763.
- Charoenchai, C., Fleet, G., Henschke, P.A.(1998),
 Effects of temperature, pH and sugar concentration on the growth rates and cell biomass of wine yeasts, American, Journal of Enology and Viticulture 49, 283–288.
- 7. Annamalai, M. and Doble, M.(2007), 'Modeling of D-Hydantoinase production by Agrobacter in a batch system', J. Applied Science, 7(15), 2051-2056.
- 8. Alhumaizi, k. and Ajbar, AH.(2004), 'Optimization of an Unstructed First Order Kinetic Model of Cyclically Operated Bioreactors', Department of Chemical Engineering, King Saud University.
- 9. Shimizu, k.(2006),'An Overview on the Control System Design Of Bioreactors', Measurement and Control Journal, 50,65-84.
- Kapada, A.P., Nitendra, N. and Timothy, C.(2008),
 Lyapunov-Based Continuous-Stirred Tank
 Bioreactor Control to Maximize Biomass Production
 Using the Haldane and Monod Specific Growth
 Models', Electrical and Computer Engineering,
 Clemson University, Clemson, Sc.
- Gupta, A.K and Srivastava, R.K. (2006), 'Integral Water Treatment Plant Design Optimization: Genetic Algorithm Based Approach', IE Journal, 8, September.
- Lopez, F.N .A, Orlic, S, Querol, A and Barrio, E.(2009), Effects of Temperature, PH and Suger Concentration on the Growth Parameters of Saccharomyces Cerevisiae, S.Kudriavzevii and their Interspecific Hybrid, International Journal of Food Microbiology, 131, 120-127.
- Cutlip. M.B. and Shacham, M.(2007), Modular and Multilayer Modeling Application to Biological Processes', 17th European Symposium on Computer Aided Processing Engineering-ESCAPE 17, 1-10.
- 14. Jarzebski, A.(1992), 'Modeling of Oscillatory Behaviors in Continuous Ethanol Fermentatio',. Biotechnol.Lett.14,137-142.
- Alwan, G.M.(2012), Simulation and Optimization of a Continuous Biochemical Reactor , Chemical and Process Engineering Research Journal (IISTE), Vol 5. 1-15.
- Palonen, M, Hasan, A. and Siren, K.(2009),'.A Genetic Algorithm for Optimization of Building Envelope and HVAC System Parameters', 11th International IBPSA Conference, Glasgow, Scotland, July 27-30.

Nomenclatures

D: Dilution rate, [1/hr]

F: Flow rate, [L/hr]

Km: Saturation constant, [g/L]

- PH: Acidity [-]
- r1: Rate of cell generation,[g/L.hr]
- r2: Rate of substrate consumption,[g/L.hr]
- S: Substrate concentration in the reactor,[g/L]
- Si: Feed substrate concentration,[g/L]
- T: Temperature, [C°].
- t: Time, [hr]
- V: Volume of the reactor,[L]
- X: Biomass concentration in the reactor,[g/L]
- Y: Yield, [-]
- Greek Symbols
- μmax: Maximum specific growth rate coefficient,[1/hr].
- μ (s): Local specific growth rate coefficient, [1/hr].